

Welcome Kit

www.BannerBlokes.com.au

Our New Online Ordering System



PULLUP BANNERS

VINYL BANNERS

POS DISPLAY

WIND FLAGS

COUNTER DISPLAYS

EXPO DISPLAYS

POSTERS

Our goal is to make the latest promotional print products more **affordable** and **accessible** for everyone throughout Australia. By combining state-of-the-art printing with automated business technologies and our helpful and knowledgeable staff, we are able to deliver quality and value to our clients every day.

It's our way to make ordering simpler and faster by providing better value and best service.



Our Core Benefits

















Create an Account
& get a
5% discount*
coupon in your
Sign-up email.
*One time redeemable on purchase



Our Products





31 PRODUCT TYPES >



MULTIPLE MATERIALS >

FREE LAMINATION >





Our Products



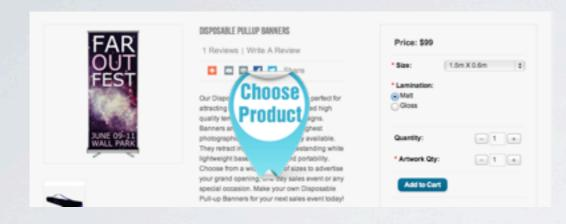


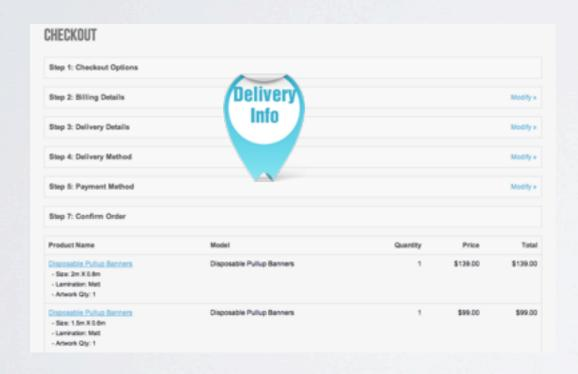


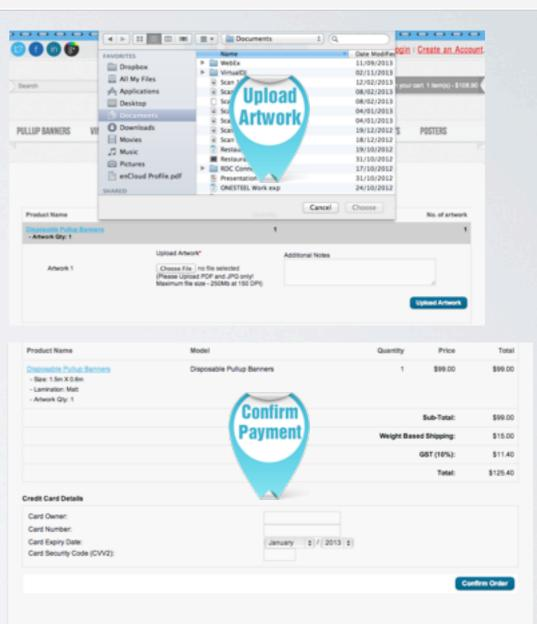
How to Order



PULLUP BANNERS VINYL BANNERS POS DISPLAY WIND FLAGS COUNTER DISPLAYS EXPO DISPLAYS POSTERS





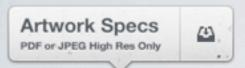


support@bannerblokes.com.au

Artwork Requirements



What artwork formats are accepted and how do I setup my artwork?



Artwork Format - PDF (Preferred) or High Resolution Jpeg

Please setup in 1:1 scale with 150DPI

Font: All the text Must be outlined

Color Mode - CMYK (Cyan Magenta Yellow Black)

How do i make sure about the artwork i have provided is correct before its printed?

Once an order has been placed we follow a robust process in making sure we deliver a high quality print from the artwork you have submitted. Our Artwork & Prepress team would manually verify the artwork in terms of quality output, we do not go ahead with the print if the artwork uploaded is not suitable for printing on the product you have selected and at times when artwork cannot be adjusted. We immediately notify you in an email requesting you to provide an alternate artwork for the product as per specifications, your job may be placed on hold until we receive the correct artwork. Please note we do not take responsibility of any spell errors in the artwork.

Why does my print color differ from the artwork i have provided?

At BannerBlokes we print on CMYK format which may be appearing different on the device your comparing the color as monitor screens project RGB - RGB stands for the three primary colors of light - Red, Green, and Blue. RGB can be described as the computer's native color space for capturing images and displaying them. RGB is not used for printing on paper. The RGB color model, based on a Cartesian co-ordinate system, is considered as an addictive model in which red, green, and blue are combined in several methods to reproduce all other colors. In the RGB color model, each color appears in its primary spectral component of red, green, and blue.

Artwork Specs & Templates can be downloaded at BannerBlokes.com.au


Contact Us



New Accounts

Marketing@bannerblokes.com.au

PH - 02 8004 5095 SUITE 203 27 KING ST ROCKDALE NSW 2216





FOLLOW US ON TWITTER