

Spraying Catalogue

2017-2018

DESIGNED & BUILT IN AUSTRALIA





extend their range of spraying

to what Graytill offers. We pride

THROUGH DESIGN".

Contents

SmartBoom	Page 5
Truck Mounted SmartBoom	6
Ute Mounted SmartBoom	8
Wing Options	10
Rate Controller Options	11
Custom SmartBoom	12
SmartSpray	Page 13
Twin Reel SmartSpray	14
Single Reel SmartSpray	16
Dual Cab SmartSpray	18
Trailed SmartSpray	20
SmartSpray Boom	22
Ute Mounted SmartBoom integrated with a SmartSpray	24
Custom SmartSpray	26
12V Sprayers	Page 27
VersiVolt	28
SEAFLO Sprayers	
ATV Sprayer	30
Rechargeable Knapsack	30
Extras	Page 31
Spare Parts	71

SmartBoom



✓ Mid mounted self levelling

prevent damage

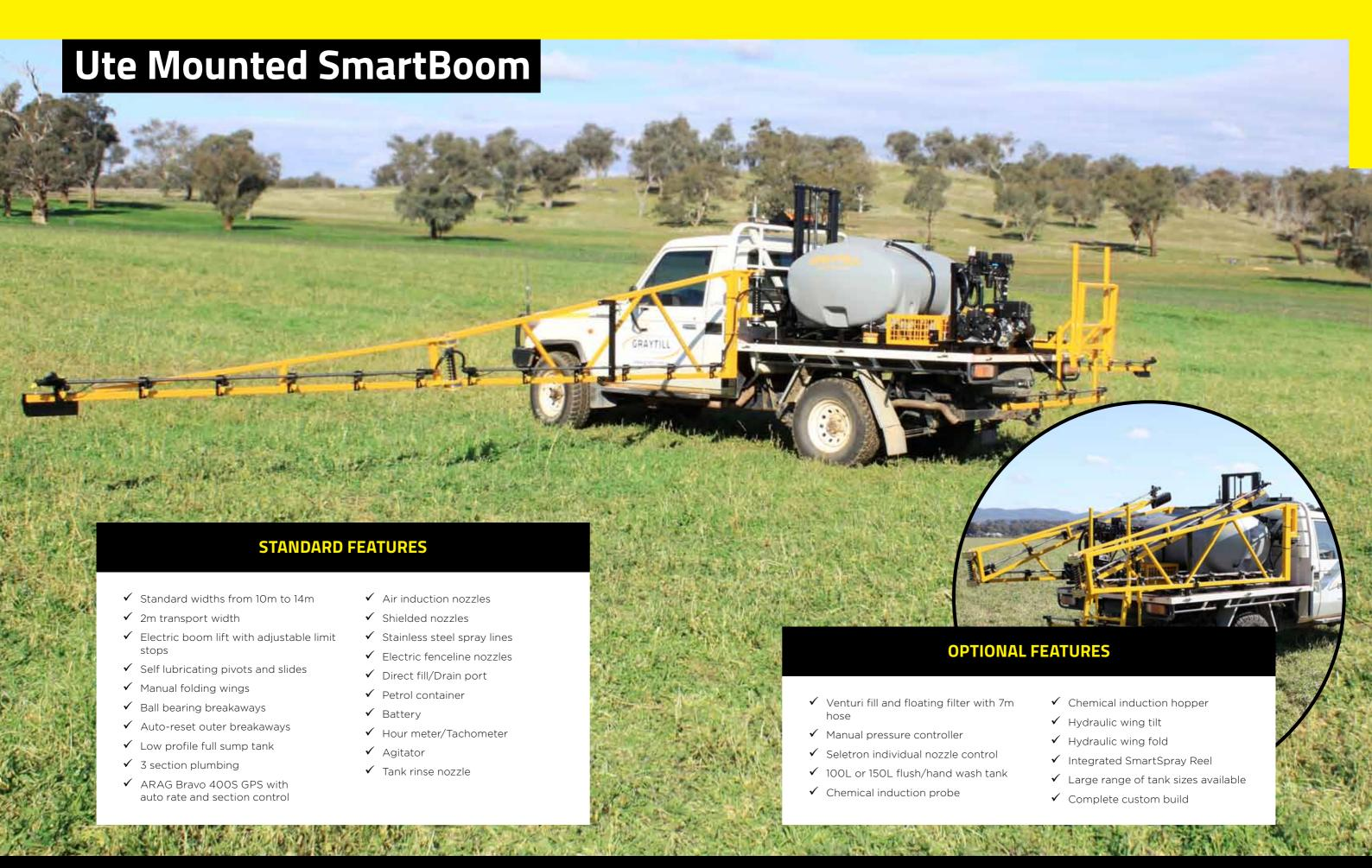
✓ Nozzles shielded by boom to

✓ Ladder and access way to tanks

✓ Road legal transport width

✓ Jack stands





WING OPTIONS

1. Hydraulic Fold

- ✓ Hydraulic fold allows the boom to be fully folded using the
 joystick that integrates with the ARAG Bravo 400S system
 that also controls the spray rate. All folding operations are
 carried out from within the cab, saving time and increasing
 operator safety.
- ✓ The outer wings on the boom spray fold vertically for a more compact design allowing for more room on the vehicle for clear access and increased storage around the boom spray.
- ✓ Hydraulic fold also features hydraulic wing tilt. See below for further details.





2. Hydraulic Wing Tilt

- ✓ Hydraulic wing tilt allows the wings to be tilted vertically for better contour following around hillsides and to clear obstacles.
- ✓ The joystick controller is fully integrated with the ARAG Bravo 400S monitor and full operation is within the cab for the hydraulic wing tilt, however the wings need to be manually folded for transport.
- ✓ Hydraulic wing tilt features nitrogen accumulators for shock absorption of boom spray wing movement when driving around the paddock for a smoother ride, and reduced stress on the boom.





3. Manual Fold

- ✓ Manual folding of the boom spray wings features horizontal folding requiring less effort when folding the wings for transport, reducing operator fatigue.
- ✓ The ball bearing breakaways provide positive location when in operation but swing freely when broken, allowing for ease of manual folding and reduced stress on the frame.
- ✓ The self lubricating pivot points require no grease, reducing time spent on boom spray maintenance.



RATE CONTROLLER OPTIONS

1. ARAG Seletron Individual Nozzle Control


- ✓ The ARAG Seletron individual nozzle control works in conjunction with the ARAG Bravo 400S to automatically shut off individual nozzles, virtually eliminating overlap, reducing chemical costs and minimising the impact on the environment.
- ✓ The Seletron system is particularly beneficial in small or irregular shaped paddocks, where it allows the operator to drive the most efficient path, without having to worry about overlap or missed areas.





2. ARAG Bravo 400S Auto Rate and Section Control

- ✓ The ARAG Bravo 400S system is an all in one GPS, rate controller, and auto section controller. It allows the operator to drive at varying speeds to suit the terrain, adjusting the control valve to maintain a constant spray rate.
- ✓ The ARAG Bravo 400S system allows the boom to be divided into 3 sections as standard, and will automatically shut off individual sections to reduce overlapping.
- ✓ Spray jobs can be copied onto a personal computer to be viewed for proof of chemical placement, or prescription maps can be loaded into the Bravo 400S system for variable rate application.





3. Manual Pressure Control

- ✓ The spraying pressure is set via the manual pressure regulator and a constant vehicle speed must be maintained to ensure an accurate spray rate is applied.
- ✓ The manual pressure control is a simple, no computer, pressure based control system to control the chemical spray rate.
- ✓ Stand alone GPS and foam marker units are available to complement the manual controller.



Custom SmartBoom



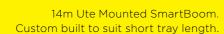
SmartBoom with integrated SmartSpray with boomless jet.

Hydraulic Fold Ute Mounted SmartBoom.



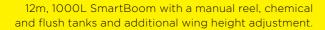


21.5m Manual Fold, Hydraulic Wing Tilt Truck Mounted SmartBoom. Custom built to suit Iveco Daily Truck.





18.5m Manual Fold Truck Mounted SmartBoom. Custom built to suit Isuzu 300 Truck.





SmartSpray



SmartSpray sprayers are available in single cab ute, dual cab ute or trailed models

- with either single or twin reels.

 Fully welded and powder ✓ Bolt-on lugs for
- coated frame for maximum durability
- Single and twin reel versions
- Mechanically driven reels for maximum pulling power
- Tie-down and lifting points for true slip-on performance
- ✓ Bolt-on lugs for permanent mounting
- ✓ Jack stands
- Kohler engines and Bertolini
- Boomless spray jet to cover larger areas quickly
- ✓ Large storage basket

Twin Reel SmartSpray





Dual Cab SmartSpray









Custom SmartSpray



SmartSpray with custom 55L flush tank.

Twin Reel SmartSpray to suit dual cab tray with diesel engine, 10m SmartSpray Boom and triple nozzle boomless jet.





Twin Reel SmartSpray with fire hose.

300m Hydraulic Drive SmartSpray Reel with 12m boomless jet boom to suit existing sprayer.



12V Sprayers





SEAFLO Sprayers

ATV SPRAYER

ATV Spot Sprayer 50L or 100L Capacity, 7.5LPM Pump, 120PSI

The SEAFLO 12 Volt ATV Sprayers are available in 50L and 100L capacity. These 12V ATV sprayers deliver constant flow, no pulsation and the highest pressure for distance spraying.



KNAPSACK SPRAYER

16L 12 Volt Rechargeable Knapsack Sprayer

The SEAFLO 16L 12V rechargeable knapsack sprayer features a large diameter lid, heavy duty spray lance with adjustable nozzle and in-built pressure filter. The rechargeable battery provides up to 4 hours of spraying.

Specifications

- √ 16L Capacity
- ✓ Pump 2.6 LPM, 70psi
- ✓ Battery 12V 4.5Ah
- ✓ Battery Charger 14V 1A
- Hose 1.2M
- Pressure Switch
- ✓ Charging Stand
- ✓ Trigger Lock
- ✓ Sprayer Lance
- ✓ Adjustable Single Nozzle
- ✓ Fan Nozzle
- ✓ Double Nozzle
- ✓ G.W 6.6 KG
- ✓ L 330mm W 220mm H 550mm



Spare Parts

PUMPS

1. High Pressure Pumps

✓ Three piston semi-hydraulic diaphragm pump - 40 bar, 54LPM

PA330

✓ Three piston semi-hydraulic diaphragm pump - 40 bar, 34LPM



2. Low Pressure Pumps

✓ Three piston semi-hydraulic diaphragm pump - 15 bar, 75LPM

CP2073 with Kohler 7hp Engine

✓ Three piston semi-hydraulic diaphragm pump - 15 bar, 75LPM



3. 12V Pumps

- ✓ 2.6 LPM. 70psi
- √ 4.5 LPM, 100psi
- √ 7 LPM. 120psi

- ✓ 11.3 LPM, 80psi
- √ 19 LPM, 60psi
- ✓ 26.5 LPM. 60psi

TANKS

We stock and supply a large range of tanks.







SmartSpray COMPONENTS



SmartBoom COMPONENTS

- ✓ Nozzles
- ✓ Nozzle Bodies
- ✓ Valves
- ✓ Filters
- ✓ Hose Fittings
- ✓ Boom Tube
- ✓ Boomless Jet
- ✓ Hose
- ✓ Hose Swivels
- **√** Guns
- ✓ Hose Stoppers
- ✓ Hose Fittings
- ✓ Antennas ✓ Remotes
- ✓ Electrical Boxes
- ✓ Fire Hose

ELECTRICAL COMPONENTS

MISCELLANEOUS

- ✓ Electrical Boxes
- ✓ GPS Units

- ✓ Petrol Containers
- ✓ Graytill Hats

